

Cedar Breather®

Underlayment for wood roofing

Cedar Breather: Powerful, Economical Protection for Wood Roofing

Cedar Breather[®] is the solution for preserving the beauty and life of wood roofing. As a fire-resistant underlayment for wood shingles and shakes, Cedar Breather provides space for a continuous airflow between the solid roof deck and the shingles. The patented three dimensional design of Cedar Breather allows the entire underside of the shingle to dry, eliminates excess moisture, prevents thermal cupping and warping, and reduces potential rotting.

For quick and easy installation, Cedar Breather rolls out, installs without any special tools, and eliminates the need for furring strips. Its matrix remains unaffected by UV light, heat or cold, for long-lasting, durable performance.



The patented three-dimensional matrix of Cedar Breather allows continuous airflow and even provides cushioning during severe hail.

USE CEDAR BREATHER TO VENTILATE THE WOOD ROOF AND HOME SLICKER TO VENTILATE AND DRAIN THE SIDEWALL.

Specifications Width 39 in. 61 1/2 ft. Length 200 sq. ft. ±2 sq. ft. Coverage Weight 9.7 lbs. per roll .778 oz./sq. ft. Compression Zero lbs. per sq. ft. .27 in. & Thickness 100 lbs. per sq. ft. .26 in. 200 lbs. per sq. ft. .25 in. Warranty **50 Year Limited**

For optimum performance in wood

roofing applications, use Cedar Breather[®] with Rapid Ridge 7

rolled ridge vent.

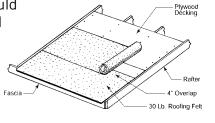
SHINGLE INSTALLATION*

Note: Recommended on a 3/12 roof slope or greater. Shingle installation can be used with 3-ply tapersawn shake application.

1. Install plywood deck onto roof rafters.

2. Install roofing felt over entire

roof deck. Felt should extend 1/4" beyond edge of roof deck. **Overlap** layers at least 4" working toward the ridge.



3. Tack down Cedar Breather. One tack

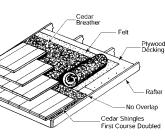
(or nail) approximately every 3 square feet is adequate. Install with dimples down to present the flat side as the nailing surface.

No Overlap Cedar Breather

Do not lap layers of Cedar Breather. Each course should butt against previous course.

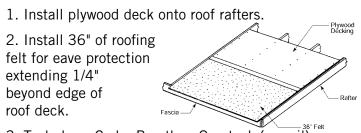
Work from fascia to ridge while installing shingles to avoid walking directly on Cedar Breather (may be slippery, especially when wet).

4. Install cedar shingles per manufacturer's instructions. Utilize a nail length that will allow for 3/4" penetration into sheathing or completely through sheathing. Allow 1/4" for Cedar Breather thickness.



SHAKE INSTALLATION*

Note: Recommended on a 4/12 roof slope or greater.



3. Tack down Cedar Breather. One tack (or nail) approximately every 3 square feet is adequate. Install with dimples down to present the flat side as the nailing surface.

Do not lap layers of Cedar Breather. Each course should butt against previous course.

Work from fascia to ridge just ahead

of shake and felt installation

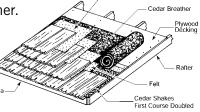
to avoid walking directly on Cedar Breather (may be slippery, especially when wet).

4. An 18" wide strip of 30 lb. roofing felt should

be laid over the top portion of the

shakes and extend onto the Cedar Breather.

The bottom edge of the felt should be positioned above the butt of



lo Overlap

Cedar Breather

nterleaved 18" Felt

the shake at a distance equal to twice the weather exposure per manufacturer's installation instructions. Utilize a nail length that will allow for 3/4" penetration into sheathing or completely through sheathing. Allow 1/4" for Cedar Breather thickness.



*For guidance only. Installation requirements may vary geographically, so please defer to applicable building codes.

For more information on our extensive line of roof and wall products, visit www.benjaminobdyke.com or call us at (800) 346-7655.

Notice Weit Standard Rapid Ridge® Rapid Ridge Ridge Standard Rapid Ridge Transmission Roll Vent Ridge Vent products provide maximum ventilation on a roll to protect residential roofing from the deteriorating forces of excess heat and moisture build-up. Rapid Ridge nail gun-able ridge vent offers the quickest installation of any rolled with superior weather and insect protection. Xtractor Vent Vent Standard forces of excess heat and moisture build-up. Rapid Ridge nail gun-able ridge vent offers the quickest installation of any rolled with superior weather and insect protection. Xtractor Vent vent is Benjamin Obdyke's externally baffied, shingle over ridge vent designed to extract heat and moisture out of the attic. Cougar® Cougar Ridge Vent is a classic style ridge vent made from nylon matrix technology that is easily installed by hand or with a pnematic nail gun. Cedar Breather is an underlayment that prolongs the life of wood shingles and shakes by providing a continuous air circulation and drainage space that prevents the damaging effects of trapped moisture. Home Slicker® Home Slicker 10 Home Slicker 1	Roll Vent Standard Roll Vent Metric ROLL VENT® RAPID RIDGE® XTRACTOR VENT® Rapid Ridge Rapid Ridge Rapid Ridge 7 Rapid Ridge 8 Rapid Ridge 8 Rapid Ridge 7 Rapid Ridge 7 Rapid Ridge 8 Rapid Ridge 10 Rapid Ridge 7 Rapid Ridge 8 Rapid Ridge 10 residential roofing from the deteriorating forces of excess heat and moisture build-up. Rapid Ridge nail gun-able ridge vent offers the quickest installation of any rolled ventilation product on the market, complete with superior weather and insect protection. Xtractor Vent is Benjamin Obdyke's ex- baffled, shingle over ridge vent design extractor Vent X18 Xtractor Vent X1	gned to
Point Ridge Radia Rigge Radia Ri	Rapid Ridge® Rapid Ridge® Roll Vent Ridge Vent products provide maximum ventilation on a roll to protect residential roofing from the deteriorating forces of excess heat and moisture build-up. Rapid Ridge nail gun-able ridge vent offers the quickest installation of any rolled ventilation of any rolled ventilation product on the market, complete with superior weather and insect protection. Xtractor Vent is Benjamin Obdyke's expansion of the deterior of the advention of any rolled ventilation product on the market, complete with superior weather and insect protection. Xtractor Vent XIS tractor Vent XIP Turbo COUGAR® CEDAR BREATHER® Kapter State St	gned to
Attactive Weth XLPP Turbos COUCAR® CEDAR BREATHER® Cougar® Cougar Ridge Vent is a classic style ridge vent made from nyion matrix to eaching the tabe is activity attacted by hand or with a pnematic nail gun. Cedar Breather is an underlayment that prolongs the life of wood shingles and shakes by providing a continuous ari circulation and drainage space that prevents the damaging effects of trapped moisture. Meme Slicker® Home Slicker Bischer Bis	Xtractor Vent XLP COUGAR® CEDAR BREATHER® Cougar® Cougar Ridge Vent is a classic style Cedar Breather is an underlayment that	
Cedar Breather* Cougar Ridge Vent is a classic style ridge vent made from nylom matrix technology that is easily installed by hand or with a pnematic nail gun. Cedar Breather is an underlayment that prolongs the life of wood shingles and shaces by providing a continuous air circulation and drainage space that prevents the damaging effects of trapped moisture. Home Slicker* Home Slicker* Home Slicker* Home Slicker* Home Slicker is a raincreen with vertical channels that provides a continuous space for drainage and drying to manage excess moisture and prevent the damaging effects of mold and rot. Home Slicker* Blockade* Blockade is a motar deflection system designed specifically for use in brick wall cavities. The design blocks motar from clogging weep holes preventing the deteriorating effects of rapped holes preventing the deteriorating effects of rom specifically for use in brick wall cavities. The design blocks motar from clogging weep holes preventing the deteriorating effects of rapped holes preventing the deteriorating effects of row of rapped holes preventing the deteriorating effects of row of rapped holes preventing the deteriorating effects of row of rapped holes preventing the deteriorating effects of row of rapped holes preventing the deteriorating effects of row of row clogging weep holes preventing the deteriorating effects of row of row clogging weep holes preventing the deteriorating effects of row of row clogging weep holes preventing the deteriorating effects of row of row clogging weep holes preventing the deteriorating effects of row of row clogging w	Cougar Ridge Vent is a classic style Cedar Breather is an underlayment that	
Home Slicker [®] Home Slicker [®] 10 Home Slicker [®] 10 Plus Typar [®] Home Slicker [®] 10 Stone & Stuco Blockade [®] Blockade [®] Blockade [®] 150 Blockade is a mortar deflection system designed specifically for use in brick wall cavities. The design blocks mortar from clogging weep holes preventing the deteriorating effects of	technology that is easily installed by hand or with a pnematic nail gun. shakes by providing a continuous air circulation and drainage space that prevents	
Home Slicker [®] Stone [®] Stone [®] A Stucco Home Slicker [®] 10 Plus Typa [®] Home Slicker [®] 10 Plus Typa [®] Home Slicker [®] 10 Stone [®] & Stucco Blockade [®] Blockade [®] 80 Blockade [®] 150 Blockade [®] 150 Blockade is a mortar deflection system designed specifically for use in brick wall cavities. The design blocks mortar from clogging weep holes preventing the deteriorating effects of	Home Slicker® HOME SLICKER®	
Blockade is a mortar deflection system designed specifically for use in brick wall cavities. The design blocks mortar from clogging weep holes preventing the deteriorating effects of	Home Slicker® Stone & Stucco Home Slicker® 10 Home Slicker® 10 Plus Typar® Home Slicker® 10 Stone & Stucco Blockade® Blockade® 80 Home Slicker a to Plus Typar® Home Slicker a to Plus Typar® Home Slicker® Stone & Stucco Blockade® 80	
specifically for use in brick wall cavities. The design blocks mortar from clogging weep holes preventing the deteriorating effects of	BLOCKADE®	
	specifically for use in brick wall cavities. The design blocks mortar from clogging weep holes preventing the deteriorating effects of	



Colored C



www.benjaminobdyke.com

400 Babylon Road, Suite A • Horsham, PA 19044 Sales: (800) 523-5261 • Customer Service: (800) 346-7655 • Fax: (215) 672-3731 Email: info@benjaminobdyke.com

LTCB Printed 2/11